# Commentary on "Algorithms for Solar Active Region Identification and Tracking"

#### David C. Stenning

#### Department of Statistics, University of California, Irvine

#### Solar Stat, 2012

・ロト ・ 日 ・ ・ 日 ・ ・ 日 ・ ・ つ へ ()

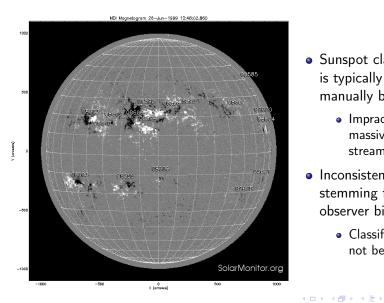
#### SDO and Solar Statistics



The Solar Dynamics Observatory (SDO) was launched on February 11, 2010 with the goal of better understanding the Sun's influence on Earth and near-Earth space. **Image Credit:** NASA

- Compared to older generation observatories, SDO generates an enormous volume of high cadence solar data.
- The continuous science data downlink rate is 130 Mb/s, enough to fill a typical CD every 36 seconds.
- Sophisticated, robust, and automatic analysis procedures are needed to supplement/replace manual techniques.

#### Sunspot Classification



- Sunspot classification is typically done manually by experts.
  - Impractical for massive data streams.
- Inconsistencies stemming from human observer bias.
  - Classification may not be reproducible.

### Mount Wilson Classification Scheme





Figure: Four classes of sunspot groups according to the Mount Wilson scheme: (left to right)  $\alpha$ ,  $\beta$ ,  $\beta\gamma$ ,  $\beta\gamma\delta$ 

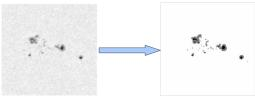
- α: a single unipolar spot which may be linked with plage of opposite magnetic polarity.
- β: pair of spots with opposite magnetic polarity (bipolar), but with a simple and distinct spatial division between the polarities.
- β γ: a bipolar group sufficiently complex that a straight line cannot divide the two polarities.
- $\beta\gamma\delta$ : a bipolar  $\beta\gamma$  group with umbrae of opposite polarity inside a single penumbra.

#### Steps Towards Automated Classification

Locate active region pixels in magnetograms and identify polarities.



Identify umbrae/penumbrae in white-light images.




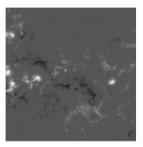
Extract science-driven numerical features to use as attributes in a supervised learning algorithm. (See my poster for details!)

▲□▶ ▲□▶ ▲□▶ ▲□▶ ▲□ ● ● ●

#### Fully Automated Classification?

- Our current method of sunspot classification is "semi-automated."
  - The active regions come "pre-cut."
  - Difficulties arise when there are multiple active regions in the same cutout.






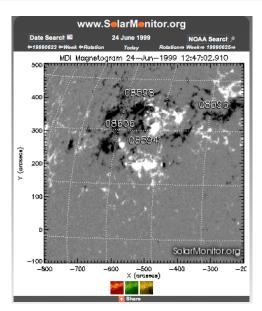
うして 山田 エリ・エリ・ 山田 うらつ

Image: (Left) Two active regions that are easily distinguishable; (Right) Multiple active regions not easily distinguishable

#### Multiple Merging Active Regions

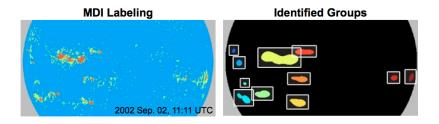


## Multiple Merging Active Regions-Bad Classification



- Sunspot classification is based around the morphology of individual active regions.
- Erroneously treating two (or more) active regions as a single active regions introduces artificial complexity that will lead to obviously incorrect classification (i.e  $\alpha \rightarrow \beta \gamma$ ).

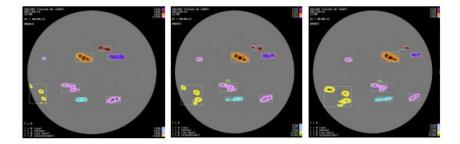
# Partial Solution: Grouping and Tracking



• We can use group labels to filter out pieces of magnetic flux that are not associated with the sunspot/active region of interest.

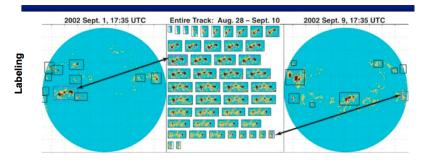
・ロト ・ 日 ・ ・ 日 ・ ・ 日 ・

# Partial Solution: Grouping and Tracking



- By tracking active regions over multiple frames, we can sometimes distinguish separable regions before (or after they merge) and make judgements about the number of distinct regions in a given location.
- Classification according to the Mount Wilson scheme may not be ideal for merging active regions, but recognizing those situations has been non-trivial.

# Beyond Classification



- Our ultimate goal is to capture evolutionary patterns in sunspot groups and predict energetic events such as solar flares and CMEs that are known to be associated with sunspots/active regions.
- This will require a massive amount of data (not a problem in the era of SDO) and the ability to track particular sunspots/active regions.

Automating sunspot classification is joint work with:

- Vinay Kashyap (Smithsonian Astrophysical Observatory)
- Thomas Lee (Department of Statistics, University of California, Davis)
- David van Dyk (Statistics Section, Imperial College London)

ション ふゆ く 山 マ チャット しょうくしゃ

• C. Alex Young (NASA Goddard Space Flight Center)

#### Turmon, Pap, Mukhtar

"Statistical Pattern Recognition for Labelling Solar Active Regions: Application to SoHO/MDI Imagery" *ApJ*, 2002, 396-407.

 M. Turmon, H. Jones, J. Pap, O. Malanushenko.
"Statistical feature recognition for multidimensional solar imagery *Solar Physics*, 04/2010

Stenning et al.

"Morphological Image Analysis and Its Application to Sunspot Classification."

(ロ) (型) (E) (E) (E) (O)

Statistical Challenges in Modern Astronomy V, 2011.